Dilworth Middle School

2023-2024 SCHOOL PERFORMANCE PLAN

Washoe County School District

Student Success Goal

All students will access Tier I curriculum through high quality and rigorous instruction enriched with language strategies and improve student achievement in reading/ELA, mathematics, and science by two percent in each content area as measured by student achievement and growth in alignment with Smarter Balanced (SBA) results. Targeted subgroups will include students who are free/reduced lunch qualified, and receiving English learner and special education services.

To support students to achieve this goal, we will review:

- 1. Observation data, SBA data, iReady data and ACCESS (language proficiency test) data.
- 2. Professional development agendas.
- 3. Common formative assessments.

Student, Staff, and Family Partnerships Goal

Dilworth Middle School will provide at least monthly family engagement events. The goal is to increase family engagement, involvement, and collaborative support between home and school in order to increase student achievement and social development. The school's target is to have at least 75 families attend for larger scale events like open house and music events, and 10 families for smaller events.

To support students and families to achieve this goal, we will use:

- 1. School calendar, Master schedule.
- 2. Family and Community Engagement (FACE) Liaison contact logs and binder, Teacher/family communication logs, exit tickets and surveys from events.
- 3. Behavior data, Attendance data, and Climate survey data.

Resources for Parents and Families

Quick Tips for Parents and Families

Get involved! Contact Erin B. Phillips for information about volunteering with our school.

Stay connected! Let the front office know if your phone number, email or home address has changed.

Know your child's teachers! We are here to support your child's learning journey.

Resource Links

Infinite Campus Parent Portal

See your child's grades, assignments, attendance information and important updates www.washoeschools.net/ICparent

Family Resource Centers

Basic needs assistance, resource referrals, and help with accessing services like SNAP

www.washoeschools.net/FRC

Care Solace

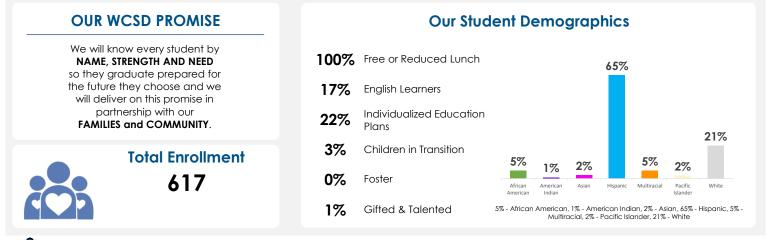
Free and confidential help to access mental health care providers in your community

www.washoeschools.net/Care

Dilworth Middle School



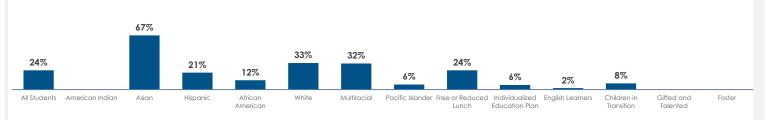




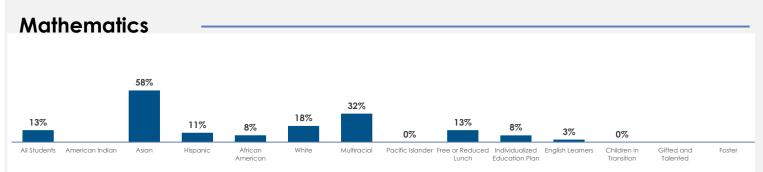
Smarter Balanced Assessment Percent Achieving 'At or Above' Standard



English / Language Arts



English / Language Arts: Percentage achieving "At or Above" standard (2022-2023): 24% - All Students, * - American Indian, 67% - Asian, 21% - Hispanic, 12% - African American, 33% - White, 32% - Multiracial, 6% - Pacific Islander, 24% - Free or Reduced Lunch, 6% - Individualized Education Plan, 2% - English Learners, 8% - Children in Transition, * - Gifted and Talented, * - Foster



Mathematics: Percentage achieving "At or Above" standard (2022-2023): 13% - All Students, * - American Indian, 58% - Asian, 11% - Hispanic, 8% - African American, 18% - White, 32% - Multiracial, 0% - Pacific Islander, 13% - Free or Reduced Lunch, 8% - Individualized Education Plan, 3% - English Learners, 0% - Children in Transition, * - Gifted and Talented, * - Foster

Sth Grade
Science AssessmentAttendanceScan to see more
data!30%35%35%Percentage of students
achieving 'At or Above' StandardPercentage of students
missing 10% or more of school daysScan to see more
data!

 \ast Data are intentionally left blank when the student population that makes up the data point are less than 10 (N < 10).